



1	000	2	~~~~~~~~~~~~~~~~~~~~~~~~~~~~~~~~~~~~~~	3	000	4	000	5	000	6	000	7	~ <u>}</u> ~	8
× do	1	0000	2	-20-	3	-000	4	-200	5	000	6	\$	7	-
9	000	10	~&~	11	000	12	000	13	0000	14	0-B0	15	000	16
8	8	000	9	-8-	10	-200		~~~~~~~~~~~~~~~~~~~~~~~~~~~~~~~~~~~~~~~	12	-200	13	\$	14	2000
17	°\$°	18	~~~	19	000	20	~80	21	~ <u>%</u> ~	22	~ <u>%</u> ~	23	~ <u>~</u> ~	24
\$		0000	16	-8-	17	-8-	18	-200	19	0000	20	\$	21	~~~~~~~~~~~~~~~~~~~~~~~~~~~~~~~~~~~~~~~
25	~~~	26	00\$00	27	~~~	28	00 % 00	29	0000	30	0 %	31	~~~	32
\$	22	0000	23	0000	24	-000	25	0000	26	0000	27	\$	28	200
33	000	34	000	35	<u>₀</u> &₀∘	36	0œ0	37	0-B0	38	0000	39	~ <u>~</u> ~	40
~~~~~~~~~~~~~~~~~~~~~~~~~~~~~~~~~~~~~~~	29	0000	30	-20-	31	-200	32	-000	33	000	34	-	35	0000
41	000	42	**	43	~&~	44	000	45	~&~	46	~~~	47	000	48
\$	36	000	37	-20-	38	000	39	~~~~~~~~~~~~~~~~~~~~~~~~~~~~~~~~~~~~~~~	40	-20-		\$	42	0000
49	0 <b>%</b> 0	50	0\$0	51	~ <u>%</u> ~	52	000	53	0000	54	0B0	55	000	56
\$	43	0000	44	0000	45	\$	46	\$		\$	48	\$	49	2000
57	000	58	000	59	000	60	000	61	0-\$>0	62	~&~	63	000	64

#### Square Pattern Layout

Design area: 15.29 x 15.29 inches Material: Zweigart 28 count evenweave or 14 count Aida, 22 x 22 inches

64 Flower motifs 49 Pattern Blocks 112 Mini links

Border = 226 Tiny Treasures Each flower can be a different colour

Each pattern block can be a different colour

#### **'Tiny Treasures' Square Design Part 8**

#### Design area: 15.29 x 15.29 inches Stitches: 214 x 214 Material:

Zweigart 28 count evenweave or 14 count Aida, 22 x 22 inches If 25 count Lugana is used: 24 x 24 inches

### Stitches used:

Back stitch, one strand of floss Cross stitch two strands of floss Evenweave: stitches are worked over 2 threads unless the pattern indicates otherwise.

Cross stitch: stitches are worked over two threads or one block unless the pattern indicates otherwise.

# 1. Work Part 8 as follows:


Finish off any patterns from previous parts.

Add beads after the whole embroidery has been completed.

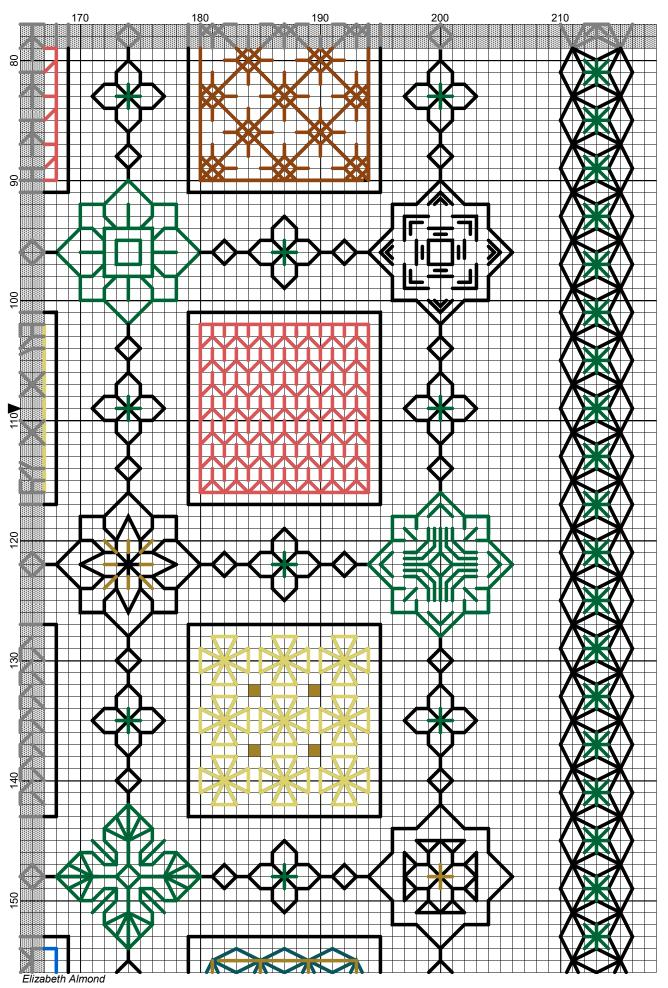
I hope you enjoy reading the information and working the design.

If you have any queries please contact: <u>lizalmond@blackworkjourney.co.uk</u>


Part 8 Extract from Square design Embroidery



# Tiny Treasures Square




# Tiny Treasures Black and Gold



### 'Tiny Treasures' Variation

Create a simple sampler using the flower motifs from 'Tiny Treasures'. Each flower can be a different colour as shown in Margaret's interpretation or use just two of your favourite colours!



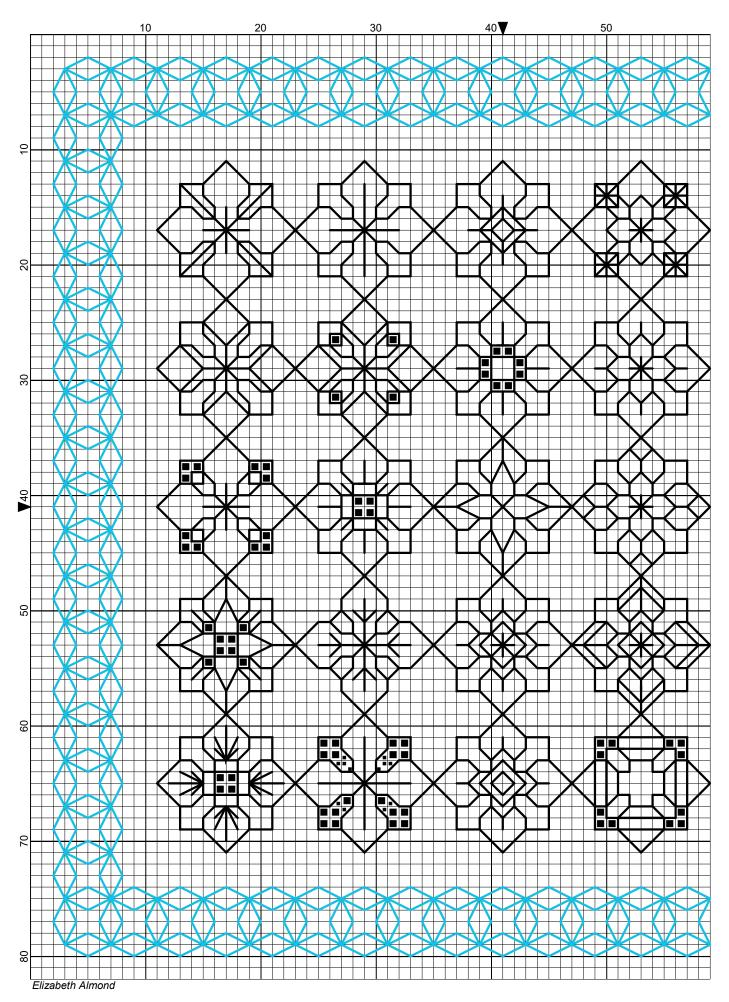
Margaret's variation worked on 14 count Aida



Design Area: 5.57 x 5.57 inches, 78 x 78 stitches



Two other samplers have been developed from 'Tiny Treasures'. They are CH0385 Colour Clematic and CH0386 Copper Clematis. These can be found in 'Charts' in Blackwork Journey.



# Tiny Treasures Variation

